



1 - Safety information

Important safety information



This product contains non-isolated electrical components. Do not undertake any maintenance operation when it is switched on as it may result in electric shock.



This unit is intended for indoor use only. Do not use it in a wet, or extremely cold/hot locations. Failure to follow these safety instructions could result in fire, electric shock, injury, or damage to this product or other property.



Any maintenance procedure must be performed by a CONTEST authorised technical service. Basic cleaning operations must thoroughly follow our safety instructions.

Symbols used



This symbol signals an important safety precaution



The CAUTION symbol signals a risk of product deterioration.

The WARNING symbol signals a risk to the user's physical integrity. The product may also be damaged.

Instructions and recommendations

1 - Please read carefully :

We strongly recommend to read carefully and understand the safety instructions before attempting to operate this unit.

2 - Please keep this manual :

We strongly recommend to keep this manual with the unit for future reference.

3 - Operate carefully this product :

We strongly recommend to take into consideration every safety instruction.

4 - Follow the instructions:

Please carefully follow each safety instruction to avoid any physical harm or property damage

5 - Avoid water and wet locations :

Do not use this product in rain, or near washbasins or other wet locations

6 - Installation :

We strongly encourage you to only use a fixation system or support recommended by the manufacturer or supplied with this product. Carefully follow the installation instructions and use the adequate tools.

Always ensure this unit is firmly fixed to avoid vibration and slipping while operating as it may result in physical injury.

7 - Ceiling or wall installation :

Please contact your local dealer before attempting any ceiling or wall installation.

8 - Ventilation :

The cooling vents ensure a safe use of this product, and avoid any overheating risk. Do not obstruct or cover these vents as it may result in overheating and potential physical injury or product damage. This product should never been operated in a closed non-ventilated area such as a flight case or a rack, unless cooling vents are provided for the purpose .

9 - Heat exposure

Sustained contact or proximity with warm surfaces may cause overheating and product damages. Please keep this product away from any heat source such as a heaters, amplifiers, hot plates, etc...



WARNING : This unit contains no user-serviceable parts. Do not open the housing or attempt any maintenance by yourself. In the unlikely even your unit may require service, please contact your nearest dealer.

In order to avoid any electrical malfunction, please do not use any multi-socket, power cord extension or connecting system without making sure they are perfectly isolated and present no defect.

Sound levels



Our audio solutions deliver important sound pressure levels (SPL) that can be harmful to human health when exposed during long periods. Please do not stay in close proximity of operating speakers.

Recycling your device



· As HITMUSIC is really involved in the environmental cause, we only commercialise clean, ROHS compliant products.

· When this product reaches its end of life. take it to a collection point designated by local authorities. The separate collection and recycling of your product at the time of disposal will help conserve natural resources and ensure that it is recycled in a manner that protects human health and the environment.

10 - Electric power supply :

This product can only be operated according to a very specific voltage. These information are specified on the label located at the rear of the product. 11 - Power cords protection:

Power-supply cords should be routed so that they are not likely to be walked on or pinched by items placed upon or against them, paying particular attention to cords at lugs, convenience receptacles and the point where they exit from the fixture. 12 - Cleaning precautions :

Unplug the product before attempting any cleaning operation. This product should be cleaned only with accessories recommended by the manufacturer. Use a damp cloth to clean the surface. Do not wash this product.

13 - Long periods of non use :

Disconnect the unit's main power during long periods of non use.

14 - Liquids or objects penetration :

Do not let any object penetrate this product as it may result in electric shock or fire. Never spill any liquid on this product as it may infiltrate the electronic components and result in electric shock or fire.

15 - This product should be serviced when :

Please contact the qualified service personnel if :

- The power cord or the plug has been damaged.
- Objects have fallen or liquid has been spilled into the appliance.
- The appliance has been exposed to rain or water.
- The product does not appear to operate normally.
- The product has been damaged.
- 16 Inspection/maintenance :

Please do not attempt any inspection or maintenance by yourself. Refer all servicing to qualified personnel.

17 - Operating environment :

Ambient temperature and humidity: +5 - +35°C, relative humidity must be less than 85% (when cooling vents are not obstructed).

Do not operate this product in a non-ventilated, very humid or warm place.

2 - iLINE series components (except fixation systems and covers)

2 - 1 : Column speakers



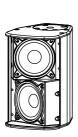


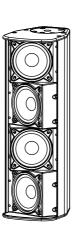


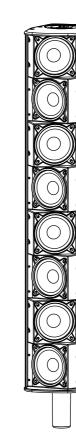
4 x3" Loudspeaker - 80W - 80



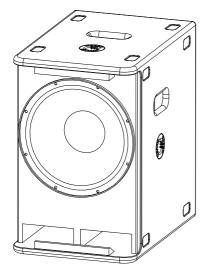
iline83B/iline83Bw - H10758/H10939 8 x3" Loudspeaker - 160W - 160 Baseplate connector

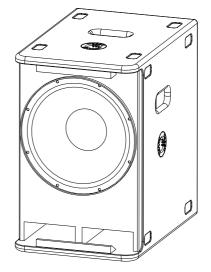






2 - 2 : Subwoofers





-400W / 8Ω Passive subwoofer

iLINEsub12P/iLINEsub12Pw - H10763/H10944

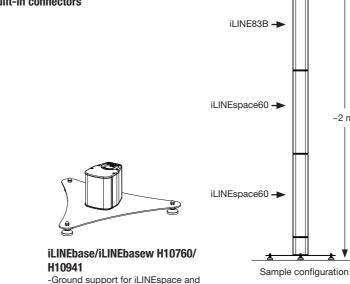
~2 m

-4-point Speakon input / output bass/full range

iLINEsub12A/iLINEsub12Aw - H10761/H10943

- -700W + 700W / 4Ω Active subwoofer
- -4-point Speakon input / output lowband/and full range
- -Costumizable DSP
- -Powercon power input/output

2 - 3 : Support systems with built-in connectors



iLINE83B

-Speakon connector and female

baseplate connector

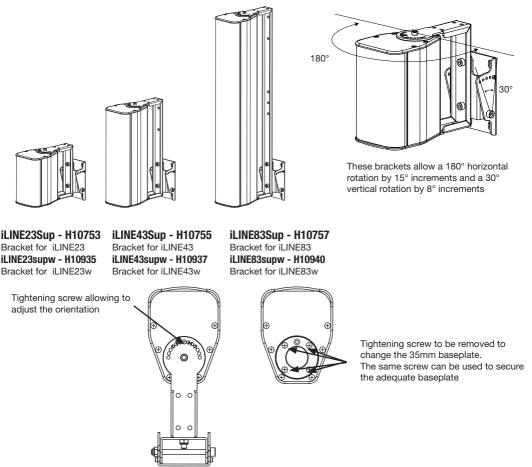
-60cm Extension for iLINE83B -Signal connection via male and female baseplates

iLINEspace60/iLINEspace60w

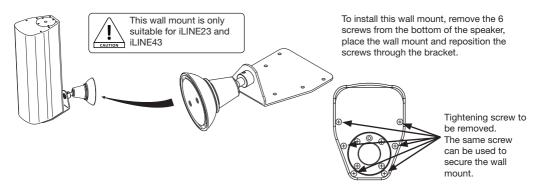
H10759/H10942

2 - 4 : Wall brackets

These brackets are designed for iLINE23, iLINE43 and iLINE83 column speakers These speakers are supplied with a 35mm baseplate, which needs to be changed in order to fit these wall brackets.



2 - 5 : iLINE24sup/iLINE24supw - H10773/H10945 : Adjustable wall mount for iLINE23 et iLINE43



3 - Installation and use

3 - 1 : Installation

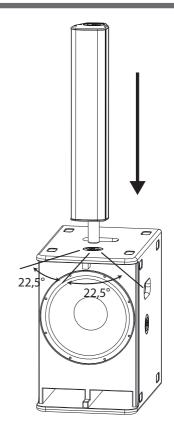
Please make sure you are using an even and stable surface. iLINEsub12A and iLINEsub12P subwoofers can be set either horizontally or vertically.

We recommend to position your iLINEsub12P on top of your iLINEsub12A if you decide to use two subwoofers (iLINEsub12A and iLINEsub12P)Connect the two subwoofers together using the Speakon/Speakon cable reference iLINEcord60. Place the iLINEspace60 on top, then finally place your iLINE83B.

Note The baseplate allows a rotation from the subwoofer of approximately 22,5°.

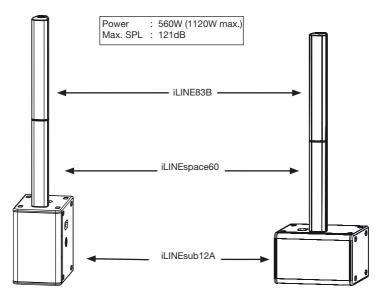
Each iLINEsub12A subwoofer can handle (maximum):

- 1 iLINEsub12P subwoofer
- 2 iLINE83B column speakers

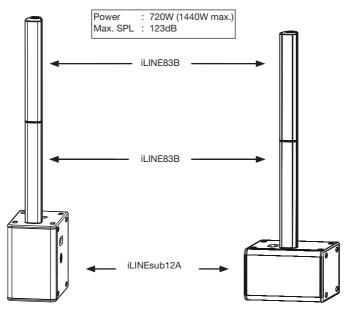


3 - 2 : Various configurations

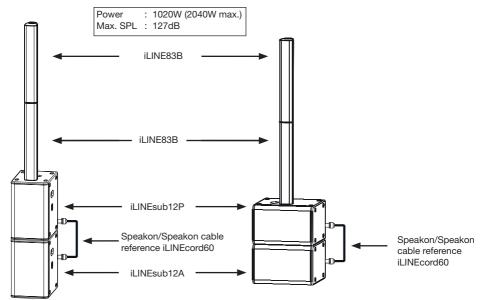
Mode 1



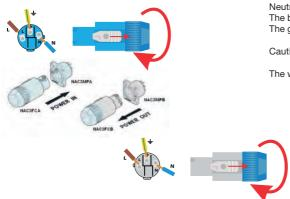




Mode 3



3 - 2 : Power connection



The power socket of your iLINEsub12A is a $\mathsf{Powercon}^{\texttt{o}}$ $\mathsf{Neutrik}^{\texttt{o}}.$

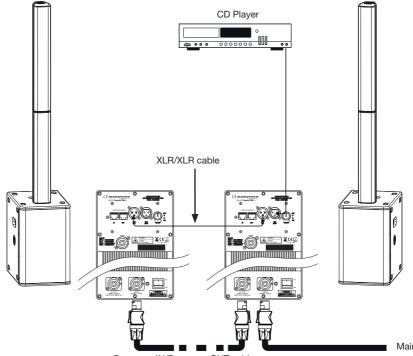
The blue plug is used for power connection.

The grey plug is used to transfer power to other units.

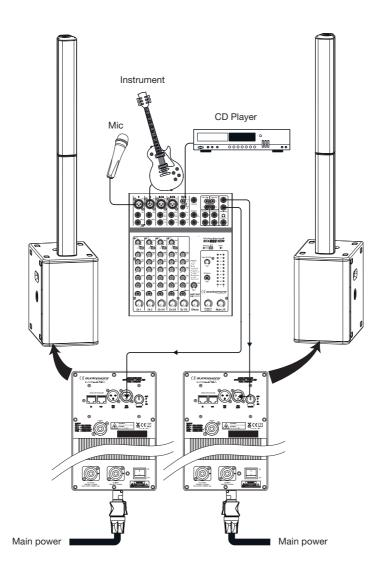
Caution: max power via this plug is 20A (4600W at 240V).

The wiring principle is described on the image hereby.

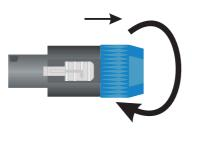
3 - 3 : Connection principle to a line-level signal Mono mode in daisy-chain

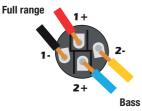


Stereo mode



Double-subwoofer mode





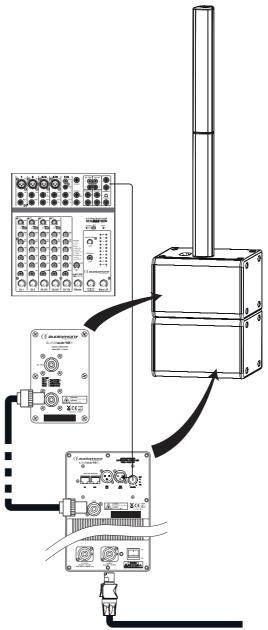
iLINEcord60 - H10764 4-point Speakon cord - 60 cm

When using two subwoofers (iLINEsub12A and iLINEsub12P), they must be connected together via the optionnal iLINEcord60 cord. This cord features 2 x 4-point SpeakOn connectors hardwired as follows:

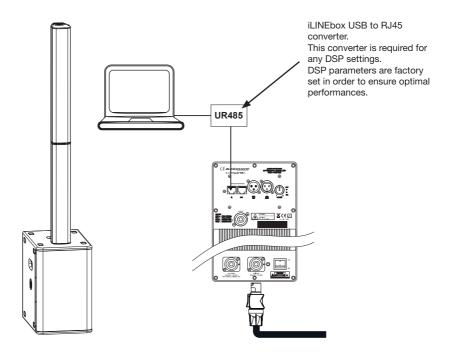
-Pin 1+ : Full range positive signal

-Pin 1- : Full range negative signal

- -Pin 2+ : Bass positive signal
- -Pin 2- Bass negative signal



3 - 4 : Configuring DSP by connecting to a computer

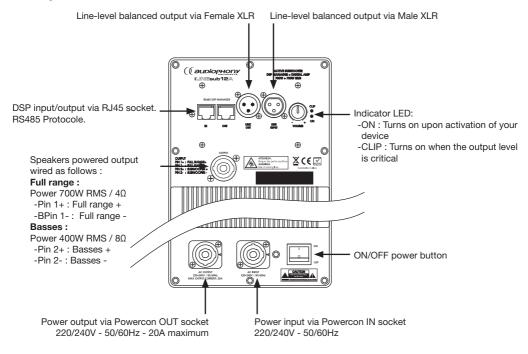




CAUTION: Altering the DSP settings may cause severe damage to your loudspeakers. Audiophony cannot be held responsible for any damage caused to loudspeakers after altering these settings.



4 - Amplification module



5 - Optional transport cover

There are two optional transport covers :

iLINEbag - H10767

This cover allows to transport two columns inLINE 83B. It is provided with a removable partition to avoid the friction of the two speakers against each other.

iLINEcov - H10768

This house protects the iLINEsub12A and iLINEsub12P subwoofer.

6 - Technical specifications

	illne23 - H10752 illne23w - H10934	illne43 - H10752 illne43 - H10936	iline83 - H10754 iline83 - H10938	illne83B - H10758 illne83Bw - H10939	iLINEsub12P - H10763 iLINEsub12Pw - H10944	iLINEsub12A - H10761 iLINEsub12Aw - H10943
Power output	40W RMS / 80W max.	80W RMS / 160W max.	80W RMS / 160W max. 160W RMS / 320W max.	160W RMS / 320W max.	400W RMS - 800 W max.	700W / 4Ω + 700W / 4Ω
Frequency response	135 Hz - 17 KHz	135 Hz - 17 KHz	135 Hz - 17 KHz	135 Hz - 17 KHz	50 - 200 Hz	50 - 200 Hz
Axial sensitivity (1W/1m)	89 dB	92 dB	95 dB	95 dB	96 dB	96 dB
Max. SPL	108 dB	114 dB	120 dB	120 dB	125 dB	124 dB
Nominal impedance	16Ω	8 <u>0</u>	16Ω	16Ω	8Ω	8Ω
Loudspeakers	2 x 3"	4 x 3"	8 x 3"	8 x 3"	12"	12"
Dimensions	110 x 180 x 148,5 mm	110 x 350 x 148,5 mm	110 x 690 x 148,5 mm	110 x 770 x 148,5 mm	350 x 515 x 490 mm	350 x 515 x 490 mm
Net weight	2,2 Kg	4 Kg	7,6 Kg	7,6 Kg	22 Kg	23,5 Kg
Horizontal dispersion	115°	115°	115°	115°	ı	
Vertical dispersion	20°	20°	20°	20°	ı	
Connectors	Speakon input/output	Speakon input/output	Speakon input/output	Speakon input/output	 4-point Speakon input/ output : - 1+/1- : Output broadband 2+/2- : Bass output - 	Input: - Line-level balanced XLR Outputs : - Line-level balanced XLR - Bass/Treble amplified Speakon: Speakon: - 1+/1- : Full range - 1+/1- : Full range - 2+/2- : Bass output Power supply: - Input / output via Puvercon: AC 220V-240V / 50/60H2. 20A DSP - Input / output via RJ45 - Input / output via RJ45
Settings						Volume National BSP: 28/56 bit, 50 MIPS System configuration by the software provide with converter reference iLINEbox

La société AUDIOPHONY[®] apporte le plus grand soin à la fabrication de ses produits pour vous garantir la meilleure qualité. Des modifications peuvent donc être effectuées sans notification préalable. C'est pourquoi les caractéristiques techniques et la configuration physique des produits peuvent différer des spécifications et illustrations présentées dans ce manuel. Pour bénéficier des dernières informations et mises à jour sur les produits AUDIOPHONY[®] connectez-vous sur www.audiophony.com AUDIOPHONY[®] tu ne marque déposée par HITMUSIC SAS - P.A Cahors Sud - En teste - 46230 FONTANES - FRANCE

Because AUDIOPHONY[®] takes the utmost care in its products to make sure you only get the best possible quality, our products are subjects to modifications without prior notice. That is why technical specifications and the products physical configuration might differ from the illustrations.

Make sure you get the latest news and updates about the AUDIOPHONY® products on www.audiophony.com AUDIOPHONY® is a trademark of HITMUSIC S.A.S - Zone Cahors sud - 46230 FONTANES - FRANCE